MULIKA PIRIVEN FINAL EXAMINATION 2022(2023) Application for Re-Scrutiny of Results

- 1. Login to the System using School ID and Password
 - Url: "https://onlineexams.gov.lk/eic"

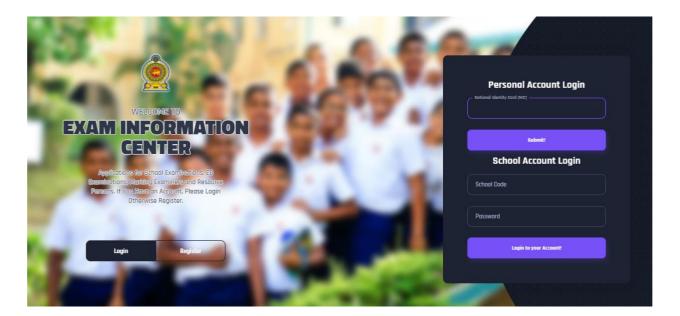


Figure 1

❖ In Mobile View

If you are going through mobile phone switch into **Desktop site** to see the application as below.

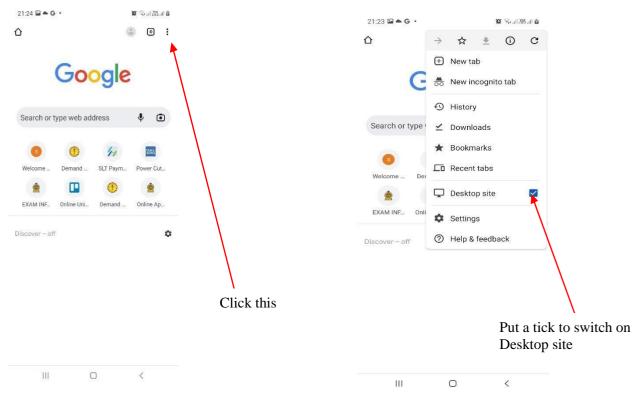


Figure 2

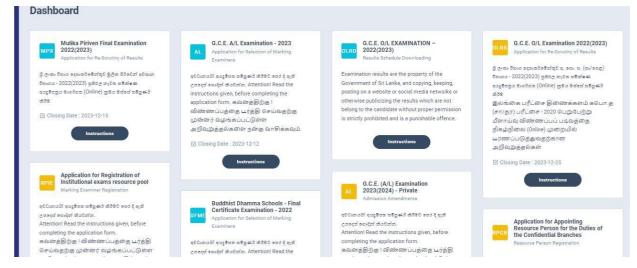


Figure 3

2. Click on the "Instructions" button under the tile "Mulika Piriven Final Examination 2022 (2023) –Application for Re-Scrutiny of Results" on Dashboard

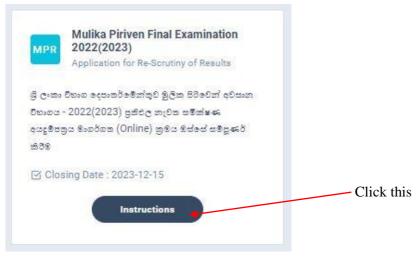
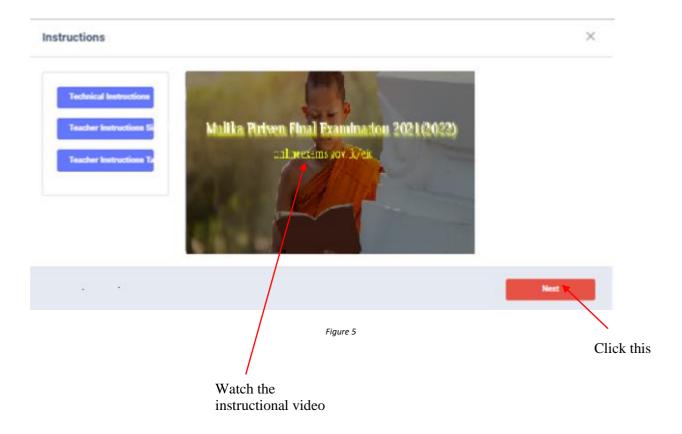
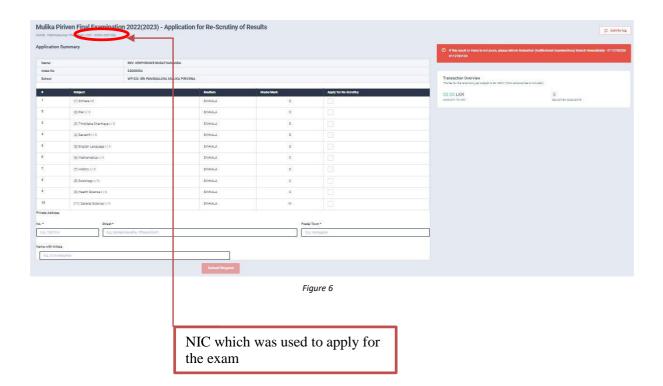


Figure 4

Read the instructions and watch the instructional video



- 1. There are two ways of displaying your results
 - **I.** After you logged to the system by the NIC which was used to apply for the exam the details of your result sheet will be automatically displayed



II. If you logged by a different **NIC** instead of NIC which was used to apply for the exam, then a message prompts asking the **Index Number**

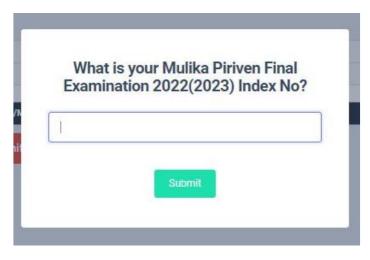


Figure 7

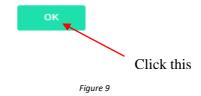
A. If the entered Index number is **CORRECT**

Index No. found successfully!



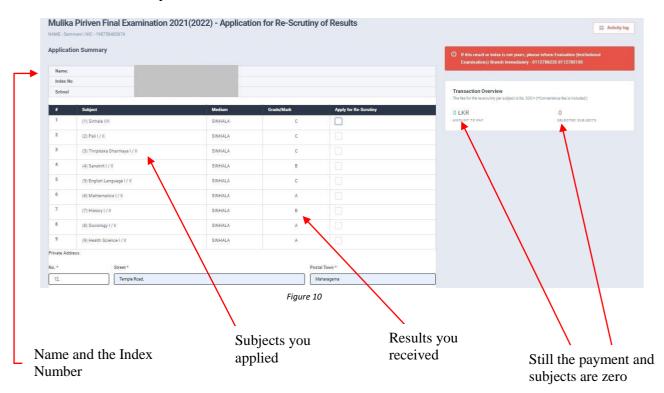
B. If the entered Index number is **INCORRECT**

Index No. is invalid!



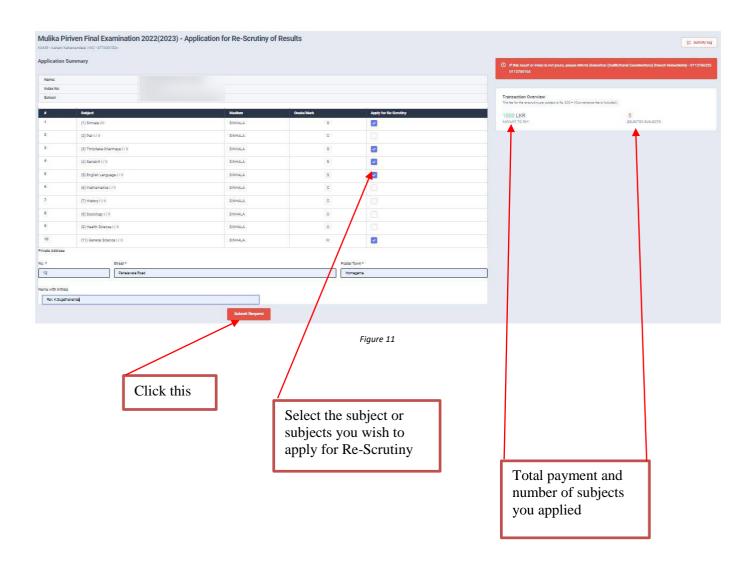
2. Check whether your details are correct

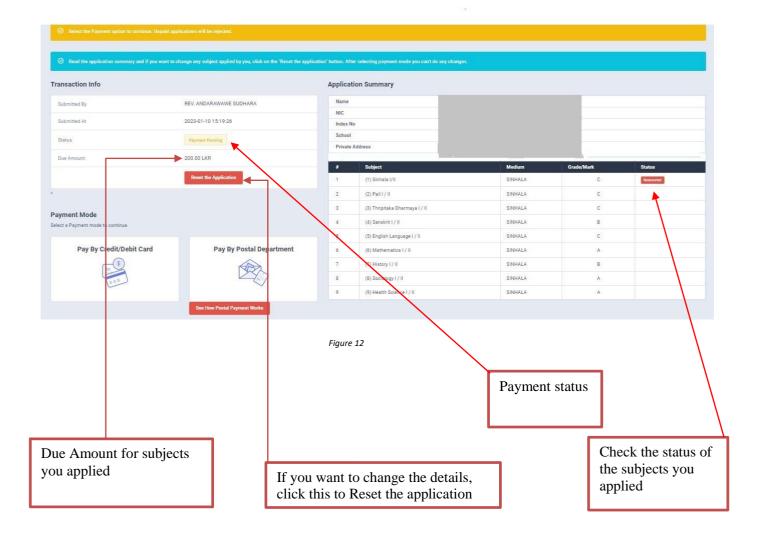
Check your Name, Index Number, Medium and Results
If any of above details are INCORRECT, please inform Institutional Examinations Evaluation
branch immediately – 0112786235



3. Now select the subjects you wish to apply for Re-Scrutiny, then only button becomes active, click on it

Submit Request





If you want to change any subject/subjects, you applied click on "Reset the Exam Application" button



If above application summary is correct now you can select a payment mode.

Payments

There are **TWO** types of payment methods. Select **ONLY ONE** payment method to pay your Application fee.

I. Pay by Credit/Debit Card

Enter your Credit/Debit card details and click Pay Now.

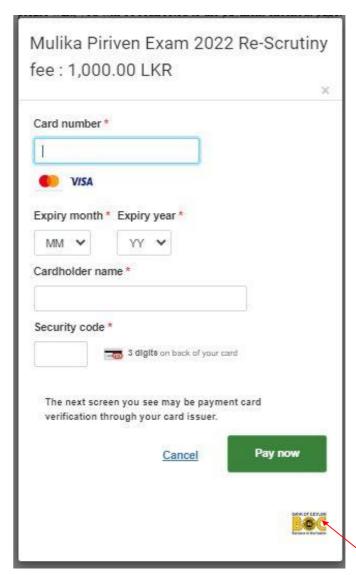
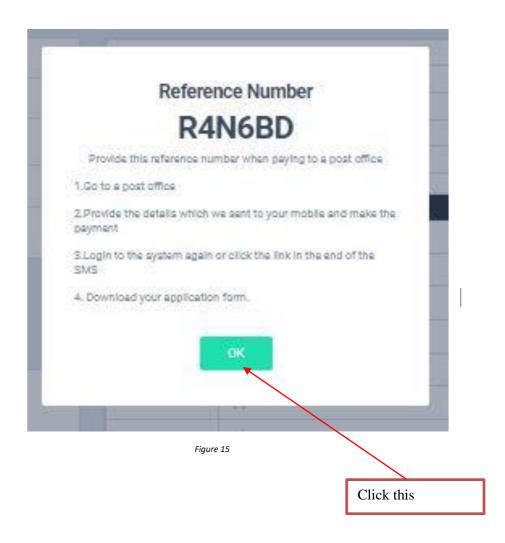


Figure 13 Click this

II. Pay by Post Office

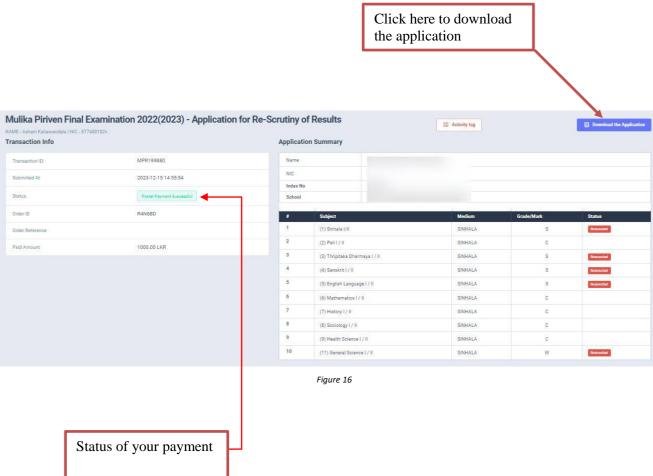


When you click the Postal payment you will receive a SMS (with a reference number) to your mobileand pop-up message will be displayed.



- Provide the reference number to the post office and pay exam fees.
- You will receive a SMS mentioning that your postal payment is **SUCCESSFUL**.
- After completing the postal payment, download the Application by Login to your account. For this, simply you can use link which was sent to your mobile.

4. After you made the payment, you can download your "Application for Re-Scrutiny of Results"



5. Download the PDF application and send the certified copy to department of examinations




Figure 17

- For further details, contact;
 Institutional Examinations Evaluation Branch –
 0112786235, 0112785105
 Email Address- examdept.evaluation@gmail.com
- For more technical support contact;
 Online Unit 0113671568, 0113661122
 Email Address- doeonlineexams@gmail.com